



### AVAILABLE

**CLASS A MEDICAL OFFICE** 

6855 SHORE TERRACE, INDIANAPOLIS, IN 46254

## PROPERTY HIGHLIGHTS

**BUILDING SIZE 45,437 SF** 

AVAILABLE 26,747 RSF (MAX CONTIGUOUS: 16,384 RSF)

OCCUPANCY 37.3%

YEAR BUILT 2002/RENOVATION 2020

**NEW HVAC UNITS** 

**162 PARKING SPACES** 

**UPGRADED BUILDING ACCESS** 

**RESURFACED PARKING LOT** 

**UPGRADED WATER HEATERS** 

**RENOVATED LOBBY** 

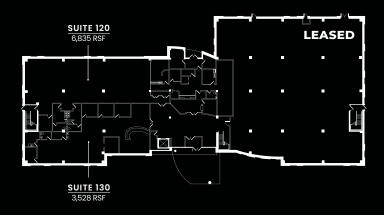
## **DEMOGRAPHICS**

TOTAL POPULATION	5mi	7mi	MSA
TOTAL POPULATION 2022	193,593	351,529	2,130,739
45-64 HOUSEHOLDS 2022	26,662	47,475	297,693
75+ POPULATION 2022	9,438	17,637	127,338

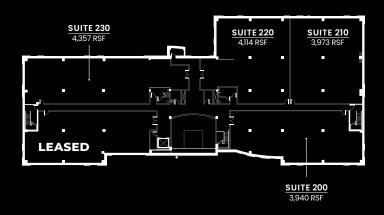


## LEASE OUTLINE DRAWING

FIRST FLOOR SUITES AVAILABLE



#### SECOND FLOOR SUITES AVAILABLE

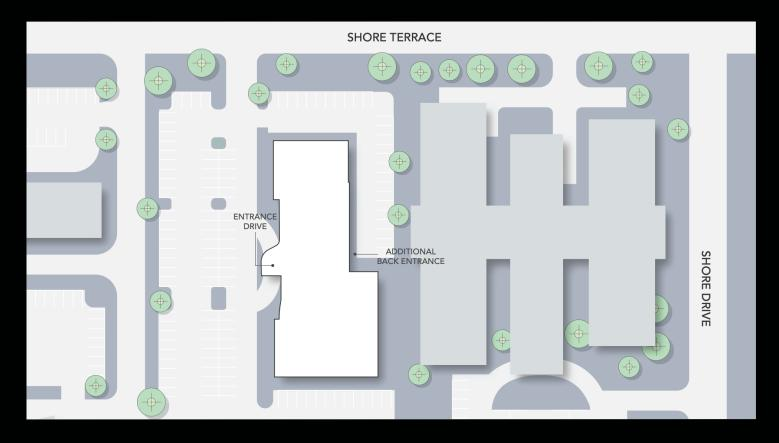


# MAJOR MEDICAL USERS IN MARKET

ESKENAZI HEALTH CENTER
METHODIST MEDICAL PLAZA
IU HEALTH PHYSICIANS PRIMARY CARE
REHABILITATION HOSPITAL OF INDIANA



## SITE PLAN



# SITE PLAN

Shore Terrace Medical Center is the premier medical office building in the immediate area and located just off Interstate 465 and Interstate 74.